IPC-622

6U 20-Slot Rack-mount Short Depth Chassis with Redundant Power Supply



Features


- 6U rackmount chassis supports PICMG 1.0/1.3 20 slots backplane
- Supports Mini-redundant power supply up to 750W
- LED indicators and audible alarm notification for system fault detection
- Four 9 cm / 53 CFM ball-bearing system fans for excellent cooling
- Front accessible fan filters for easy maintenance
- Lockable front door prevents unauthorized access
- Built-in Intelligent System Module enabling whole system fan control and remote manageability


C € FCC

Specifications

		Front-accessible	Internal	
Drive Bay	5.25"	4	-	
	3.5"	-	2	
Cooling	Fan	4 (9 cm / 58 CFM each)		
Cooling	Air Filter	Yes (Front accessible)		
Front I/O Interface	USB	2 (default) and reserve up to 4 sets of dual USB ports in the front		
	LED Indicators	Power, HDD, fan, temperature and power voltage	e status	
Miscellaneous	Control	Power switch, system reset (reserve 3 more for	quad-system) and alarm reset buttons	
	Rear Panel	Four 9-pin D-sub openings		
Intelligent System Module Remote Monitoring	CPU/System fan speed , CPU/System temperature , motherboard voltage (Only selected Advantech MBs/CPU cards with WISE-PaaS/RMM installed can fully enable these functions, check with Advantech local rep. for detailed information.)			
		Operating	Non-Operating	
	Temperature	0 ~ 40 °C (32 ~ 104 °F)	-20 ~ 60 °C (-4 ~ 140 °F)	
Environment	Humidity	10 ~ 85% @ 40 °C, non-condensing	10 ~ 95% @ 40 °C, non-condensing	
	Vibration (5 ~ 500 Hz)	0.5 Grms	1 G	
	Shock	5G (with 11 ms duration, half sine wave)		
Physical Characteristics	Dimensions (W x H x D)	482 x 266 x 465 mm (19" x 10.5" x 18.3")		
Filysical Glialacteristics	Weight	30.0 kg (66 lb)		

Front view




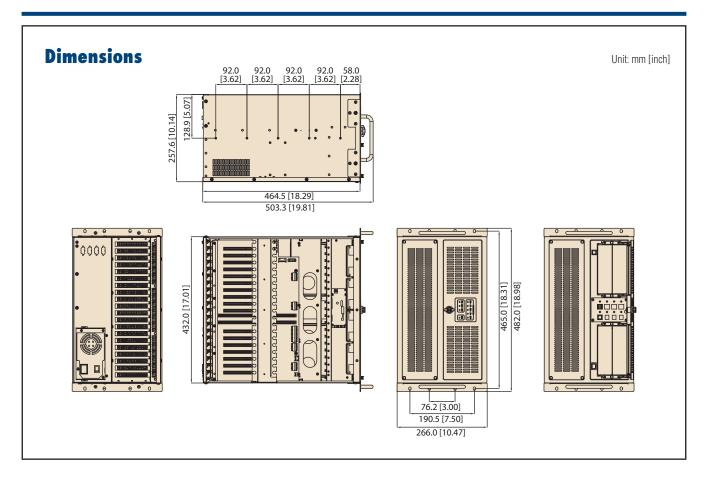


Inside View



Rear View





Ordering Information

_		
Part Number	Description	
IPC-622BP-00DF	W/O nower supply with AT switch	

Power Supply Options

Part Number	80 Plus Grade	Wattage	Туре	Input
PS8-400ATX-ZE	Bronze	400W	Single	AC 100 ~ 240V (full range)
PS8-500ATX-ZE	Bronze	500W	Single	AC 100 ~ 240V (full range)
PS8-700ATX-ZE	Bronze	700W	Single	AC 100 ~ 240V (full range)
RPS8-500ATX-XE (1+1 redundant)	Bronze	500W	1+1 Redundant	AC 100 ~ 240V (full range)
RPS8-750ATX-XE (1+1 redundant)	Gold	750W	1+1 Redundant	AC 100 ~ 240V (full range)

Optional Accessories

_		
	Part Number	Description
	1700002444	Reset button with wire
	1700007032	Dual USB connector with wire
	IPC-DT-5230E	Mobile rack for converting dual 5.25" drive bays to three 3.5" SATA HDD trays
	1700029268-01	Power cable for GPU card (Two 4-pin 12V connectors to one 6+2 pins PCle power connector)
	1700024754-01	Power cable for GPU card (Two B4P Molex connectors to one 6+2 pins PCle power connector)

^{*} If GPU card with 2 power connectors, please use 1700029268-01*1 + 1700024754-01*1;If GPU card with 1 power connector, please use 1700029268-01.
* Only 500W or higher wattage PSU support 1700029268-01 and 1700024754-01 for

Spare Parts

-				
Part Number	Description			
2130004802S000	Door filter 142 x 97 x 5 mm			
2130004804\$000	Fan filter 382 x 93 x 5 mm			

high-end GPU card.